

System of Environmental Economic Accounting



System of Environmental Economic Accounting

Physical Asset accounts for energy

Sjoerd Schenau



Overview

- 1. What is an asset?
- 2. Definitions, concepts and classifications
- 3. The physical asset accounts
- 4. Uses/applications of the accounts
- 5. Implementation
- 6. Data sources
- 7. Where do you find more information?
- 8. Exercise



Assets

Assets are items considered to be of value to society.

In **SEEA Energy** the assets in focus are first of all *energy resources like petroleum resources (oil, natural gas, bitumen), coal and peat* that occurs in the environment. Energy assets - Mineral and Energy resources

- Oil resources
- Natural gas resources
- Coal and peat resources
- Uranium and other nuclear fuels

 \rightarrow Also **uranium** ore that can be used for nuclear energy production falls within the scope of physical asset accounts for energy.

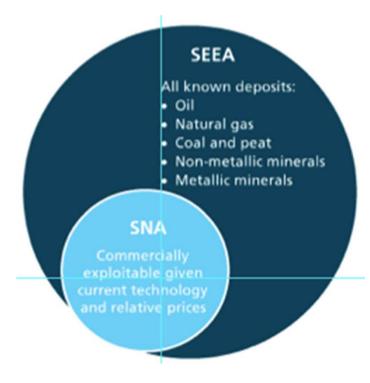
→ Wood in forests is also an asset that can be used for energy production. However, normally the primary purpose of these assets are not to be used as a source of energy. Thus, the timber resources are normally not included in the energy asset accounts



Scope of the physical asset accounts

SEEA Energy includes all stocks that may provide benefits to humanity, although they may not have any present market value. In principle this means all known deposits of the energy resources.

For the physical asset accounts this means that the scope is broadened compared to the national accounts, SNA, which only includes the commercially exploitable resources, which can be associated with a market value.





Measurement units for the physical stock

SEEA Energy recommends in general that a common unit for the calorific values of the energy, e.g. *joules* are used for the energy accounts.

By using a common unit different types of energy can be aggregated.

In practice, one will however, often start by using the natural units tonnes, cubic metres, which are the units used for the observable basic data.

By using conversion factors the stocks of energy resources measured by joules can then be estimated, and a link to the physical supply and use tables can be made.

Temp Temp °C °C	Temp Temp °C °C	Temp Temp °C °C	Temp Temp °C C °C
50 50	50 - 50	50 50	50 50
40 40	40 - 40	40 - 40	40 - 40
30	30 - 30	30 - 30	30 - 30
20	20-1-20	20 - 20	20 - 20
10-10	10 - 10 0 - 0 10 - 10	10-1-10	10
0	00	00	00
10-11-10	10-10	10 10	10-10
20	20	20	20
30	30	30 - 30	30
40 40	40 40	40-40	40 40
50 50	50	50 - 50	50 50
60 60	60 60	60 60	60 60
			U

Examples of conversion from natural to common units:

1000 m3 natural gas = 39 GJ 1 metric ton anthracite = 26.7 GJ



Classification of energy and mineral assets

	Classes of energy and mineral resources	
	A: Commercially recoverable resources	
Known deposits	B: Potentially commercially recoverable resources	
	C: Non- Commercial and other known deposits	
Potential deposits (not included in SEEA Energy)	Exploration projects and additional quantities in place	

Existing deposits of oil, natural gas, and coal, etc. can be classified according to the economic and social viability, the status of extraction projects and the geological knowledge.

SEEA-Energy classifies the physical energy and mineral resources by three classes A, B,and C.

The classification is based on the **United Nations Framework Classification for Fossil Energy and Mineral Reserves and Resources 2009**.



Classes A, B and C

Class A Commercially Recoverable Resources includes resources for which extraction is currently taking place or is underway or for which the feasibility of extraction has been demonstrated. Further, the extraction of the resources in this class is expected to be economically viable on the basis of current market conditions and realistic assumptions for future market conditions.

The second *Class B Potential Commercial* Resources may also be extracted in the future, but since the feasibility of extraction is subject to further evaluation and extraction and sale have not yet been confirmed to be economic, the uncertainty related to whether future extraction will take place is quite high.

The uncertainty related to future extraction of energy resources included in *Class C Non Commercial and Other Quantities in Place* is even higher than for energy resources included in *Class B*.



Other classifications and categorizations of energy

In practice you may find that the basic data on energy resources produced by, for instance, the Energy Agency in your country is categorised different from the SEEA and the UNFC 2009.

Sometimes they are categorised, for instance, as *proven, probable and possible* energy resources. You may also find references to "reserves" and "contingent resources", etc.

The UNFC 2009 gives advice on how to *map* different classifications against each other.

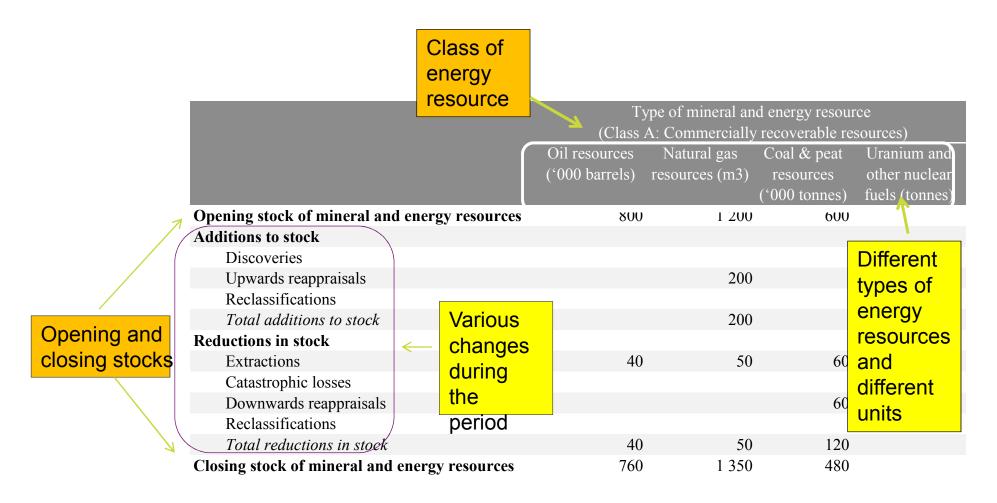
	PRMS Class		UNFC-2009 "minimum" Categories			UNFC-2009 Class
Discovered	Reserves	E1	F1	G1,G2,G3	Commercial Projects	
	Contingent Resources	E2	F2	G1,G2,G3	Potentially Commercial Projects	
		E3	F2	G1,G2,G3	Non-Commercial Projects	
	Unrecoverable	E3	F4	G1,G2,G3	Additional in Place ^a	
Undiscovered	discovered	Prospective Resources	E3	F3	G4	Exploration Projects
	Unrecoverable	E3	F4	G4	Additional in Place ^a	

UNFC Mapping

Source: http://www.unece.org/index.php?id=34487



A physical asset acount for Class A Commercially Recoverable Resources





The important identity of the physical asset accounts

The asset account "explains" the development of the stock from the beginning to the end of the period. The "explanation" is given by the basic identity that the closing stock is always equal to the opening stock plus changes during the period.

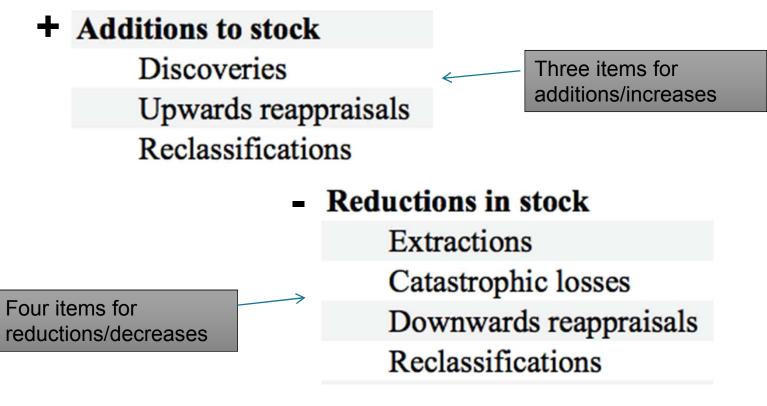






Causes of change in stocks of energy resources

Opening stock









When new quantities of energy resources are **discovered trough exploration** activities in an accounting period the new quantities should be recorded as **additions to the opening stock**.

Depending on the characteristics of the new discoveries and the development of the related projects for extraction the discoveries should be accounted for as either Class A, B or C.

When quantities of *potential deposits* becomes known to a higher degree of confidence and thereby become *known resources*, the increase is treated as discoveries.



Additions to stock Discoveries Upwards reappraisals Reclassifications



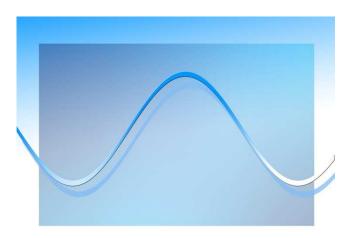
Reappraisals

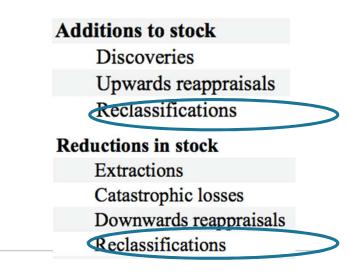
Reappraisals pertain to the estimated available stock of a specific deposit. Reappraisals occur with **changes in the geological information**, **technology or prices**.

Reappraisals are typically associated with a move of resources between class A, B and C.

A common reason for **upward reappraisals** of the quantity of energy resources is **price increases**. When energy prices go up it becomes more profitable to extract resources and an upward reappraisal of the physical quantities may take place.

In contrast **downward reappraisals** of the quantities may take place when energy prices are going down.



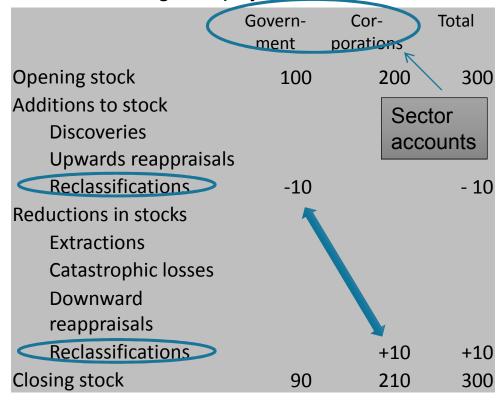




Reclassifications

Reclassifications are relevant when separate asset accounts are set up for **institutional sectors** (government sector, corporations, etc.) i.e. when the accounts are split according to the ownership or right to use the resources.

When a mine is sold or the rights to extraction are transferred, for instance, from the government to a private company, a reclassification between the government's asset account and the asset accounts of the corporations take place. Natural gas – physical quantities



Additions to stock	Reductions in stock		
Discoveries	Extractions		
Upwards reappraisals	Catastrophic losses		
Reclassifications	Downwards reappraisals		
	Reclassifications		



Catastrophic losses

Petroleum wells can be destroyed by fire or become unstable for other reasons leading to significant physical losses of oil resources.

Such Losses of energy resources should be recorded as catastrophic losses.



Reductions in stock

Extractions Catastrophic losses Downwards reappraisals Reclassifications



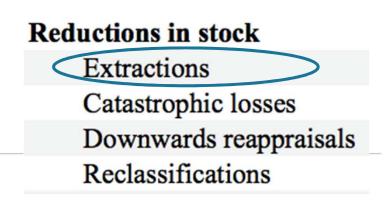
Extractions

The recording of extraction should reflect the quantity of the resource physically removed from the deposit.

The quantity removed should be estimated before any refinement or processing of the resource is undertaken. If relevant, estimates of extraction should include estimates of illegal extraction as these amounts reduce the availability of the resource.

The physical extraction of energy resources like coal, oil and natural gas are sometimes also called *depletion*, since these energy resources are nonrenewable







Physical asset accounts are important tools for asessment of the economic situation

Physical asset accounts for energy resources show how many energy resources a country owns, and to which extent these are available for economic use via extraction.

They also show how the stocks have developed over time, and how the development have been affected by the economic activities, for instance, how much have been extracted and how much has been added to the available stocks by new discoveries.





Analysis of national security, self-sufficiency and commercial conditions

The asset accounts for inventries of energy products shows how much energy that are stored in the economy and how the inventories have developed.

The informations from the asset accounts are useful for analysis of national security, self-sufficiency or the commercial conditions within the energy sector.

While the physical asset accounts themselves are important for analysis, they are at the same time a first necessary step towards the construction of monetary asset accounts





Flexible implementation

SEEA Energy is flexible: You can implement the asset accounts for those energy resources and energy products you find most useful to do it for.

Start with the most important resources and where data are available. Gradually, you can then continue with other energy resources.

The implementation will often require some cooperation between statistical offices and energy agencies, etc.

The accounting structures and identities of the accounts will often help you estimate missing items



Ensure that there is a coherence between the change items in the physical asset accounts and any information on extraction and inventory changes, etc. in the physical supply and use tables

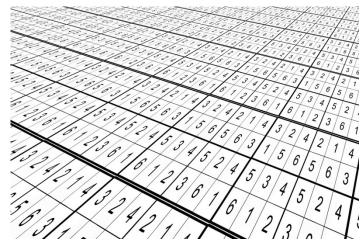


Data sources

The physical data on stocks of energy resources, extraction and other changes in energy resource stocks is often available from **energy agencies or geological institutes**, etc.

If **physical supply and use tables** are already implemented, information on extraction of energy resources and inventory changes will be available.

Make sure that there is a **coherence** between the two sets of accounts





Summary of the module

- Environmental assets in focus are first of all energy resources like petroleum resources, coal and peat, while sun and wind are excluded
- All known deposits of energy resources are in scope
- Also asset accounts for inventories of energy products can be set up
- Energy resources are classified in three classes A, B, and C according to the characteristics of the resources and extraction projects
- An asset account shows opening and closing stocks and changes in the period

- The basic identity (Opening stock + Changes = Closing stock) must always be fulfilled
- The changes between opening and closing stocks includes various additions and deductions from stocks caused by economic activities, but also factors like catastrophes.
- The physical asset accounts are important for assessing how many resources a country owns, and for various other analysis of the economy
- The physical accounts are also a first step towards the construction of monetary asset accounts



Where do you find more information?

Chapter 5 in SEEA Energy describes in more detail what has been presented in this module <u>http://unstats.un.org/unsd/envaccounting/seeae/</u>

Chapters 10, 12 and 13 in the System of National Accounts 2008 includes general information relevant for an understanding of the concepts of economic assets (as defined in SNA) and the general principles behind the assets accounts. These chapters is especially relevant for the construction of asset accounts for inventories. Observe that with regard to scope of the SEEA Energy physical asset accounts and the SNA 2008 accounts there are some important differences, since the SEEA Energy scope is broader http://unstats.un.org/unsd/nationalaccount/docs/SNA2008.pdf

A dedicated UNECE website on the UNFC 2009 informs about resource classifications and mapping between different classification systems http://www.unece.org/energywelcome/areas-of-work/unfc-and-resource-classification/about-unfc-and-resource-classification.html



Exercise

Use the following information to fill in the asset account (Class A Commercially recoverable resources) for coal resources.

1) The total amount of coal available for extraction at the beginning of the year was 20 Million tonnes.

2) During the year a new coal deposit is discovered and made ready for extraction. It contains 3 000 tons of coal

3) The geologic survey discovers that the their previous estimate of the coal deposit underestimates the stock by 1.4 million tonnes.

4) The extraction of coal by the mining company was 0.7 million tonnes

5) An earthquake totally destroys a mining site, which makes it uneconomically in the foreseen future to extract coal from this site. It was otherwise expected that 0.2 million tonnes of coal could have been extracted from this mining site.

6) Due to a new ambitious climate change policy the government decides that half of the available coal resources must stay in the ground, never to be extracted. This decision applies to the coal deposits as of the beginning of the year.



Asset account

Class A Commercially recoverable resources

Coal resources 1000 tonnes

Opening stock (1 January)

Additions to stocks Discoveries Upwards reaapraisals Deductions from stocks Extractions Catastrophic losses Downwards reapparisals

Closing stock (31 December)





